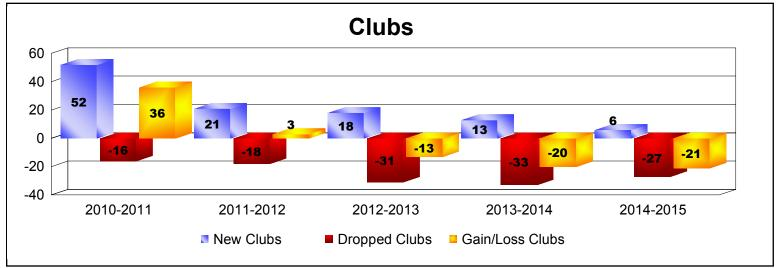
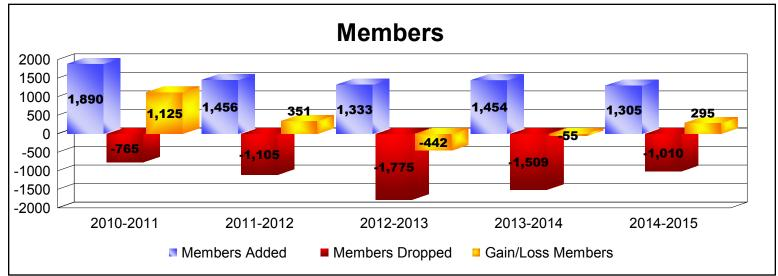
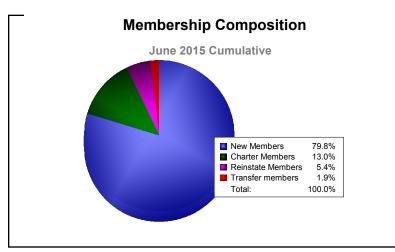
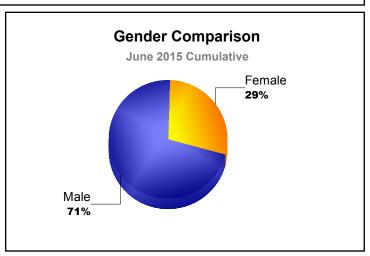
District 324A6 As of June 2015 Cumulative

Year	New Clubs	Dropped Clubs	Gain/ Loss Clubs	New Members	Charter Members	Reinstate Members	Transfer Members	Total Member Added	Total Members Dropped	Gain/ Loss Members
2010-2011	52	-16	36	723	1076	83	8	1890	-765	1125
2011-2012	21	-18	3	815	472	145	24	1456	-1105	351
2012-2013	18	-31	-13	699	383	221	30	1333	-1775	-442
2013-2014	13	-33	-20	767	527	125	35	1454	-1509	-55
2014-2015	6	-27	-21	1041	169	70	25	1305	-1010	295
Average	22	-25	-3	809	525	129	24	1488	-1233	255









MBR0065 Page 1 of 1 7/23/2015 9:10:27AM